

## Garland Power & Light

Tracking, Reporting, and Auditing All Edits in Your GIS

# EMPOWER YOUR QAQC





- How do we view ALL Edits in a version?
- What's the easiest way to verify edits against a work order?
- How do we know the user didn't edit anything else (on the other side of the service territory)?
- Can we QAQC ALL Edits in a version?
- Is there any way to Audit the edits in GIS?
- Who did <u>What</u>, <u>When</u>, and <u>Where</u>?



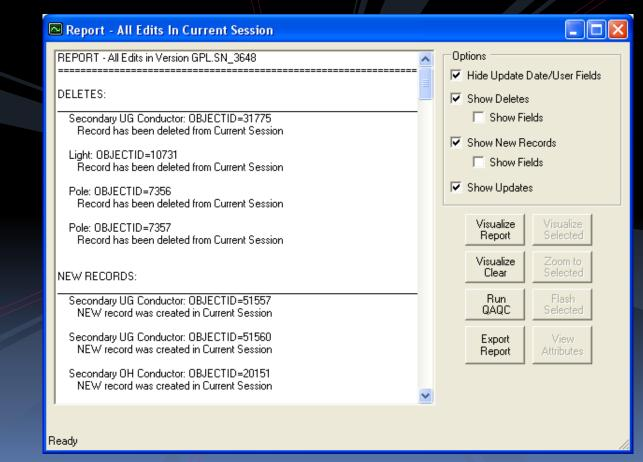
## **ALL Edits Report & QA Tool**

- Total Control and Tracking Capabilities of Edits
  - ESRI Versions
  - TM&M Sessions / Designs
- Interactive Analysis Before Posting
  - Text-based Reports
  - Graphical Representation on the Map
- ALL Edits are Captured:
  - Additions
  - Changes / Updates
  - Deletes



#### Simple User Interface

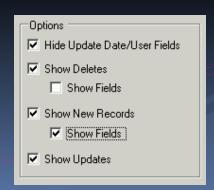
Shows ALL Edits in the Current Version





#### Text-based Edit Report

- <u>Deletes:</u> Record Type, ObjectId, and all attributes of the deleted record
- Adds: Record Type, ObjectId, and all attributes of the added record
- <u>Updates:</u> Record Type, ObjectId, and list of all fields that changed with the original AND updated values



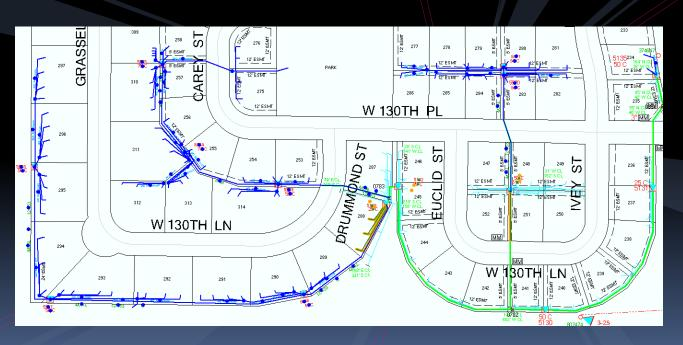
- Quickly and Effectively Review the Edits
- Toggle the checkboxes to update the report
- Useful when QA'ing against a written WO/SR



#### Report Visualization

- View the full extent of the edits in the version.
  - Additions Blue
  - Deletions Red
  - Updates Green (with Orange showing original geometry)





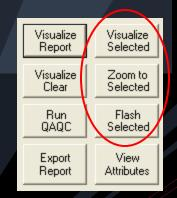
Allows QA to easily identify edits outside of designated area

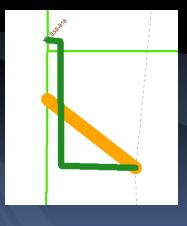
#### Report Visualization

- Select Any Item in the Report to:
  - Zoom to Selected
  - Flash Selected
  - Visualize Selected
  - Visualize Clear





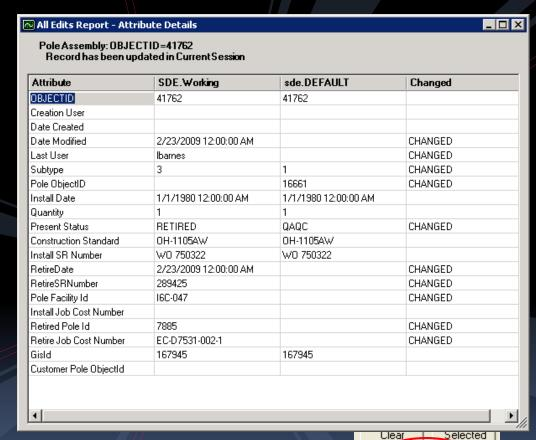






#### Report QA & Historical Tracking

- View Attributes
  - See changed fields
- Run 3<sup>rd</sup> Party QAQC
  - ESRI / ArcFM
  - OA All Edited features and objects
- Export Report
  - Text-based Report
  - Named with Version Name and Date
  - Easily Searchable
  - Optionally store in a database



Run

QAQC

Export

Report

Flash

Selected

View

Attributes



#### **AUTO All Edits Report**

- To ensure edits are captured for historical and/or audit purposes
- Can be plugged into most Batch Reconcile and Post (BRP) Services
  - TM&M Geodatabase Manager (9.3 rev 2)
  - TM&M BVRP or BRP
  - SSP Innovations BRP
  - Most other Custom BRP Tools built with COM or Microsoft .Net
- Automatically creates an All Edits Report during the Posting process for each version
- Extremely useful for determining edits made in past versions



## All Edits Report & QA Tool

- Currently Deployed at 3 Major Utilities
- Demo
  - Michael Young
    - GIS Manager



- Garland Power & Light (Garland, TX)
- Using the All Edits Report for 18 months



# All Edits Report & QA Tool

Questions / More Information

Michael Young
Garland Power & Light
myoung@garlandpower-light.org